by the Robert A. Welch Foundation (Grant C-1007). We thank Professor Andrew Holmes, University of Cambridge, England, for kindly sharing with us the spectra of natural deoxoprosopinine and Dr. Terry D. Marriott, of this department, for performing all the high-resolution mass spectral measurements.

Supplementary Material Available: ORTEP plots of compounds 6 and 13 and HRMS and spectral data (mp, <sup>1</sup>H NMR,  $[\alpha]_D$ , and <sup>13</sup>C NMR) for compounds 7 and 9-18 (8 pages). Ordering information is given on any current masthead page.

## Mechanistic and Stereochemical Divergence in the Allylsilane-Acetal Addition Reaction

Scott E. Denmark\* and Timothy M. Willson

## Roger Adams Laboratory, Department of Chemistry University of Illinois, Urbana, Illinois 61801

Received January 30, 1989

The reaction between acetals and allylic silanes is a mild and general method for formation of homoallylic ethers, Scheme I.<sup>1</sup> Although as first described the reaction required stoichiometric amounts of a Lewis acid, subsequent studies have shown that the reaction can be run catalytically using TMSOTf,<sup>2a</sup> TMSI,<sup>1c</sup> or  $Ph_3C^+ClO_4^{-.2b}$  The stereochemical aspects of the reaction have been slow to develop compared to the related condensations of aldehydes.<sup>3</sup> In the only systematic study on internal asymmetric induction with (E)- and (Z)-crotylsilanes, Sakurai reported a divergence in behavior between aliphatic and aromatic dimethyl acetals.<sup>1d</sup> Internal stereocontrol in additions of crotylsilanes to glycal acetates has also been studied.<sup>4</sup> In view of the growing interest in selective addition of silicon nucleophiles to chiral acetals we have investigated the mechanism and stereochemical course of the reactions. The questions which have been the focus of our studies are as follows: (1) does the reaction proceed by an  $S_N$ 1or S<sub>N</sub>2-like mechanism, (2) what factors (acetal structure, allylmetal, Lewis acid) affect the mechanism of the reaction, and (3) is there a mechanistically derived stereochemical preference?

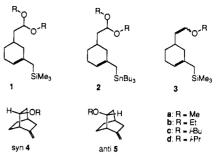
We have addressed these questions by examination of the model systems 1a-d,  $^{6}2a-d$ ,  $^{6}and 3a, b$ , and d. These systems are related to the analogous models for allylmetal-aldehyde reactions which have been reported previously.<sup>7</sup> In this case, however, cyclization of 1-3 under various conditions will afford the bicyclic ethers  $4^6$ and  $5.^{6}$ 

(3) Aspects of anomeric stereocontrol in the context of C-glycoside syn-thesis have been studied: (a) Lewis, M. D.; Cha, J. K.; Kishi, Y. J. Am. Chem. Soc. 1982, 104, 4976. (b) Danishefsky, S.; Kerwin, J. F. J. Org. Chem. 1982, , 3803. (c) Kozikowski, A. P.; Sorgi, K. L. Tetrahedron Lett. 1982, 23, 2281. (d) Keck, G. E.; Enholm, E. J.; Kachensky, D. F. Ibid. 1984, 25, 1867 (4) Danishefsky, S. J.; Lartey, P.; DeNinno, S. J. Am. Chem. Soc. 1987,

109, 2082. (5) (a) Bartlett, P. A.; Johnson, W. S.; Elliott, J. D. J. Am. Chem. Soc.
(5) (a) Bartlett, P. A.; Johnson, W. S.; Elliott, J. D.; Johnson,
W. S.; Ramezani, S. Teirahedron Lett. 1987, 28, 6535. (c) Mori, A.; Ishihara,
K.; Arai, I.; Yamamoto, H. Tetrahedron 1987, 43, 755. (d) Seebach, D.;
Imwinkelried, R.; Stucky, G. Helv. Chim. Acta 1987, 70, 448.

(6) All new compounds have been fully characterized by <sup>1</sup>H and <sup>13</sup>C

(7) (a) Denmark, S. E.; Weber, E. J. *Helv. Chim. Acta* **1983**, *66*, 1655. (b) Denmark, S. E.; Weber, E. J. *Helv. Chim. Acta* **1983**, *66*, 1655. (c) Denmark, S. E.; Weber, E. J. *J. Am. Chem. Soc.* **1984**, *106*, **7970**. (c) Denmark, S. E.; Henke, B. R.; Weber, E. J. *Ibid.* **1987**, *109*, 2512. (d) Denmark, S. E.; Weber, E. J.; Wilson, T. M.; Willson, T. M. Tetrahedron 1989, 45, 1053.



The first series of experiments addressed the Lewis acid dependence of cyclization stereochemistry with allylsilane 1a, Table The wide range of selectivities from highly syn selective (TMSOTf) to unselective (TiCl<sub>4</sub>) strongly suggests the involvement of the Lewis acid in the stereochemistry-determining event and argues against a common oxocarbenium ion intermediate. This idea finds additional support in the comparison of SnCl<sub>4</sub> stoichiometries (entries 8 and 9). The divergent selectivities with 1.0 and 0.5 equiv are indicative of direct Lewis acid involvement during bond formation.<sup>8</sup> A parallel series of experiments with the allylstannane 2a showed similar behavior, Table II. Thus, the nature of the metal had little effect on the outcome of this reaction.9

We next examined the effect of acetal structure on the stereochemical course of reaction with the substrates 1a-d and 2a,b and d. To examine this feature we employed TMSOTf as the Lewis acid (Table III), and the results were surprising. For both 1 and 2 the methyl, ethyl, and isobutyl (1 only) series were generally syn selective. However, the isopropyl cases were strikingly different showing a slight anti preference. We interpret the dramatic difference in selectivity as representing a change in mechanism rather than a steric effect related to the branching of the isopropyl group.

There are two possible limiting mechanisms for reaction, S<sub>N</sub>2 via a complex and  $S_N1$  via an oxocarbenium ion. The results from variations in Lewis acid and acetal structure suggested that there may be a stereochemical manifestation of the changes in mechanism. We sought to test this hypothesis by establishing the stereochemical outcome of cyclizations with the putative oxocarbenium ion, i, formed by protonation of the enol ethers, 3, Scheme II. If the reactions of 1a-d with TMSOTf involve prior formation of i, then the same stereochemical outcome should obtain if i is generated by TfOH protonation of the enol ethers 3. Contrariwise, if the enol ethers cyclize to give different results, then the TMSOTf reactions cannot proceed through i.<sup>10</sup>

Cyclization of the enol ethers was promoted with 0.95 equiv of TfOH, and the results are found in Table IV. Initially, we anticipated a difference between the E and Z isomers,<sup>10</sup> but the results are nearly identical in each case. The dramatic difference of the results from the methyl enol ethers (3a) and corresponding acetal 1a (Table III) strongly suggests the operation of two different mechanisms of cyclization. An analogous divergence can be seen for the ethyl enol ether (3b) and corresponding acetal (1b). On the other hand, the similarity in stereochemical outcome for the isopropyl cases (3d vs 1d, Table III) may be taken as a reflection of reaction via a common intermediate.11

We conclude that the stereochemistry of cyclization of models 1 and 2 was dependent on the mechanism of activation. Thus with

(11) The interesting trend toward anti selectivity with increasing steric bulk of R in 3 will be discussed in a full account of this work.

<sup>(1) (</sup>a) Hosomi, A.; Endo, M.; Sakurai, H. Chem. Lett. 1976, 941. (b) Sakurai, H. Pure Appl. Chem. 1982, 54, 1. (c) Sakurai, H.; Sasaki, K.; Hosomi, A. Tetrahedron Lett. 1981, 22, 745. (d) Hosomi, A.; Ando, M.; Sakurai, H. Chem. Lett. 1986, 365.

<sup>(2) (</sup>a) Tsunoda, T.; Suzuki, M.; Noyori, R. Tetrahedron Lett. 1980, 21, 71. (b) Mukaiyama, T.; Nagaoka, H.; Murakami, M.; Ohshima, M. Chem. Lett. 1985, 977

<sup>(8)</sup> Low-temperature, <sup>1</sup>H NMR spectroscopic examination of solutions containing 1a with 1.0 and 0.5 equiv of SnCl<sub>4</sub> showed the exclusive existence 1:1 and 2:1 complexes, respectively.

<sup>(9)</sup> In the intermolecular additions to steroidal acetals, Yamamoto found a metal-dependent stereoselectivity and invoked a metal-based change in mechanism to explain this. Yamamoto, Y.; Nishii, S.; Yamada, J. J. Am. Chem. Soc. 1986, 108, 7116.

<sup>(10)</sup> This hypothesis presupposes that the oxocarbenium ion formed from the different precursors is of the same configuration, assumed to be E Cremer, D.; Gauss, J.; Childs, R. F.; Blackburn, C. J. Am. Chem. Soc. 1985, 107, 2435.

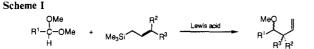


Table I. Effect of Lewis Acid in the Cyclization of  $1a \rightarrow 4a/5a^a$ 

entry	reagent	temp, °C	% syn ( <b>4a</b> ) <sup>b</sup>	% anti ( <b>5a</b> ) <sup>b</sup>	yield, % <sup>b,c</sup> (mass recovery)
1	Me <sub>3</sub> SiOTf	-70	96	4	100
2	TfOH	-70	96	4	62 (74)
3	$Ti(OiPr)_2Cl_2$	-20	87	13	21 (91)
4	AICI3	-20	86	14	33 (78)
5	BCl <sub>3</sub>	-70	82	18	57 (73)
6	BF <sub>3</sub> ·OEt <sub>2</sub>	-20	77	23	95 (100)
7	TiČl₄	-90	47	53	55 (58)
8	$SnCl_4$ (1.0 equiv)	-70	45	55	35 (60)
9	$SnCl_4$ (0.5 equiv)	-60	71	29	81 (81)

<sup>a</sup>All cyclizations were performed in  $CH_2Cl_2$  (0.05 M) with 1.0 equiv of Lewis acid (except entry 9). At least 3 runs with each Lewis acid (±3%). <sup>b</sup>Ratios and yields were calculated based on independently determined response factors vs cyclododecane. <sup>c</sup>Yield is based on 4a + 5a vs cyclododecane; mass recovery is total integrated area including products of protiodesilylation.

Table II, Effect of Lewis Acid in the Cyclization of  $2a \rightarrow 4a/5a^a$ 

entry	reagent	temp, °C	% syn ( <b>4a</b> )	% anti ( <b>5a</b> )	yield, % (mass recovery)
1	Me <sub>3</sub> SiOTf	-70	93	7	100
2	BF <sub>3</sub> ·OEt <sub>2</sub>	-60	94	6	63 (85)
3	TiČl₄	-70	41	59	44 (49)
4	SnCl <sub>4</sub>	-30	38	62	25 (25)

"See footnotes Table I.

Table III. Effect of Acetal Structure in the Cyclization of 1 and  $2 \rightarrow 4/5$  with TMSOTf<sup>a</sup>

substrate	ML'3	R	% syn (4) <sup>b</sup>	% anti (5) <sup>b</sup>
1a	SiMe <sub>3</sub>	Me	96	4
1b	SiMe <sub>3</sub>	Et	92	8
1c	SiMe <sub>3</sub>	<i>i</i> Bu	90	10
1d	SiMe <sub>3</sub>	iPr	38	62
2a	SnBu <sub>3</sub>	Me	93	7
2b	SnBu <sub>3</sub>	Et	92	8
2d	SnBu <sub>3</sub>	iPr	43	57

<sup>*a*</sup>All cyclizations were performed in  $CH_2Cl_2$  (0.05 M) with 1.0 equiv of TMSOTf for 1 and 2.0 equiv for 2. At least 3 runs with each substrate (±3%). <sup>*b*</sup>Ratios were calculated on independently determined response factors vs cyclododecane. All yields were >95%.

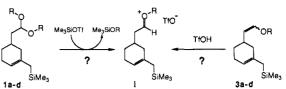
Table IV. Effect of Enol Ether Structure in the Cyclization of  $3 \rightarrow 4/5^a$ 

substrate	R	$E/Z^b$	temp, °C	% syn (4) <sup>c</sup>	% anti ( <b>5</b> ) <sup>c</sup>	yield, % <sup>c</sup>
(E)- <b>3a</b>	Me	96/4	-50	60	40	25 <sup>d</sup>
(Z)-3a	Me	0/100	-70	53	47	79
(E)- <b>3b</b>	Et	100/0	-70	31	69	76
(Z)-3b	Et	23/77	-70	38	62	74
(E)-3d	iPr	100/0	-70	25	75	84
(Z)-3d	iPr	0/100	-70	27	73	76

<sup>a</sup>All cyclizations were performed in CH<sub>2</sub>Cl<sub>2</sub> (0.05 M) with 0.95 equiv of TfOH. At least 3 runs with each substrate ( $\pm 3\%$ ). <sup>b</sup>Established by capillary GC analysis. <sup>c</sup>Ratios and yields determined by independently determined response factors vs cyclododecane. <sup>d</sup>The major product resulted from protiodesilylation.

TMSOTf these methyl, ethyl, and probably isobutyl acetals react via an  $S_N2$ -type mechanism, while the isopropyl acetals react via prior ionization to an oxocarbenium ion (i). Accordingly, these conclusions are supported by the observed Lewis acid dependences wherein the nature of the Lewis acid acetal complex is expected to influence the  $S_N2$ -type reaction. Furthermore, the inherent strain in diisopropyl acetals should favor ready ionization compared to ethyl and methyl analogues.

Scheme II



Studies are in progress on the structure of Lewis acid acetal complexes and the stereochemical course of reactions with cyclic acetals.

Acknowledgment. We gratefully acknowledge financial support by grants from the National Science Foundation (NSF CHE 8515371). S.E.D. also acknowledges support from the NSF (Presidential Young Investigator Award (1985–1990)) and the Alfred P. Sloan Foundation (1985–1989).

Supplementary Material Available: Full characterization for the models 1, 2, and 3 are provided along with representative cyclization procedures (8 pages). Ordering information is given on any current masthead page.

## Metal-Promoted Carbon-Carbon Bond Formation in the Gas Phase: Reaction of Iron Carbonyl Cations with Allyl Chloride

Hélène Mestdagh\* and Christian Rolando

Ecole Normale Supérieure, Département de Chimie UA 1110 du CNRS, Laboratoire de l'Activation Moléculaire 24 rue Lhomond, 75231 Paris, Cedex 05, France Received February 1, 1988

Gaseous transition-metal ions, bare<sup>1</sup> or bearing ligands,<sup>2</sup> have been shown to be extremely reactive with various organic compounds; for example, group 8 metal cations are able to cleave C-H and C-C bonds of alkanes.<sup>3</sup> However, contrary to solution organometallic chemistry, gas-phase organometallic chemistry includes relatively few examples of carbon-carbon bond formation.<sup>4</sup> We report here our first results concerning the Fe-(CO)<sub>n</sub><sup>+</sup>-allyl chloride (3-chloro-1-propene) system, in which a new type of C-C bond formation is encountered.

The reactivity of each  $Fe(CO)_n^+$  ion (n = 0-5) with allyl chloride was studied by using a MS/MS/MS multiquadrupole spectrometer, described elsewhere,<sup>5</sup> with the following configuration: (i) source, electron impact on  $Fe(CO)_5$ ; (ii) first quadrupolar analyzer, selection of  $Fe(CO)_n^+$  reagent ion; (iii) first collision cell, reaction with allyl chloride (ca. 1 mTorr); (iv) second quadrupolar analyzer, selection of a reaction product; (v) second collision cell, CAD of this product (collision gas; Argon, ca. 0.7 mTorr, collision energy 15–25 eV); (vi) third quadrupolar analyzer, scanning. The relatively high pressure in the first collision cell allows successive reactions.

(1) Allison, J. Prog. Inorg. Chem. 1986, 34, 627 and references cited therein.

(2) See, for example: (a) Foster, M. S.; Beauchamp, J. L. J. Am. Chem.
 Soc. 1975, 97, 4808. (b) Huang, S. K.; Allison, J. Organometallics 1983, 2,
 883. (c) Tsarbopoulos, A.; Allison, J. Organometallics 1984, 3, 86.

(3) (a) Allison, J.; Freas, R. B.; Ridge, D. P. J. Am. Chem. Soc. 1979, 101,
 1332. (b) Halle, L. F.; Armentrout, P. B.; Beauchamp, J. L. Organometallics
 1982, 1, 963. (c) Jacobson, D. B.; Freiser, B. S. J. Am. Chem. Soc. 1983,
 105, 5197.

(4) (a) Corderman, R. R.; Beauchamp, J. L. Inorg. Chem. 1978, 17, 68.
(b) Uppal, J. S.; Johnson, D. E.; Staley, R. H. J. Am. Chem. Soc. 1981, 103, 508. (c) Jacobson, D. B.; Freiser, B. S. J. Am. Chem. Soc. 1983, 107, 7844.
(d) Jacobson, D. B.; Freiser, B. S. J. Am. Chem. Soc. 1985, 107, 67. (f) Jacobson, D. B.; Freiser, B. S. J. Am. Chem. Soc. 1985, 107, 67. (f) Jacobson, D. B.; Freiser, B. S. J. Am. Chem. Soc. 1985, 107, 67. (f) Jacobson, D. B.; Freiser, B. S. J. Am. Chem. Soc. 1985, 107, 67. (f) Jacobson, D. B.; Freiser, B. S. J. Am. Chem. Soc. 1985, 107, 67. (f) Jacobson, D. B.; Freiser, B. S. J. Am. Chem. Soc. 1985, 107, 5870. (h) Drewello, T.; Lebrilla, C. B.; Schwarz, H.; Ast, T. J. Organomet. Chem. 1988, 339, 333. (5) Beaugrand, C.; Devant, G.; Jaouen, D.; Rolando, C. Int. J. Mass Spectrom. Ion Proc., in press.

0002-7863/89/1511-3476\$01.50/0 © 1989 American Chemical Society